Software Engineering I: Software Technology

WS 2008/09

Object Design: Interface Specification and OCL

Bernd Bruegge Applied Software Engineering Technische Universitaet Muenchen

Û

1

Software Engineering WS 2008-9

Outline of the Lecture

- Object Design: Interface Specification Activities
- Visibilities
- Information Hiding
- 00-Contracts
- OCL: A language for expressing OO-Contracts



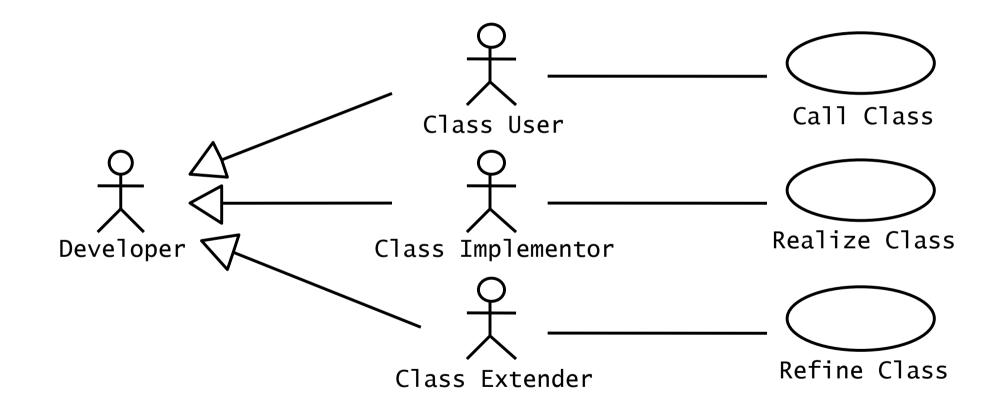
Object Design vs Requirements Analysis

- Requirements Analysis: The functional model and the dynamic model deliver operations for the object model
- Object Design:
 - The object designer decides where to put these operations in the object model
 - The object designer can choose among different ways to implement the analysis model
- Thus Object design is the process of
 - adding details to the requirements analysis
 - making implementation decisions
- Object design serves as the basis of implementation

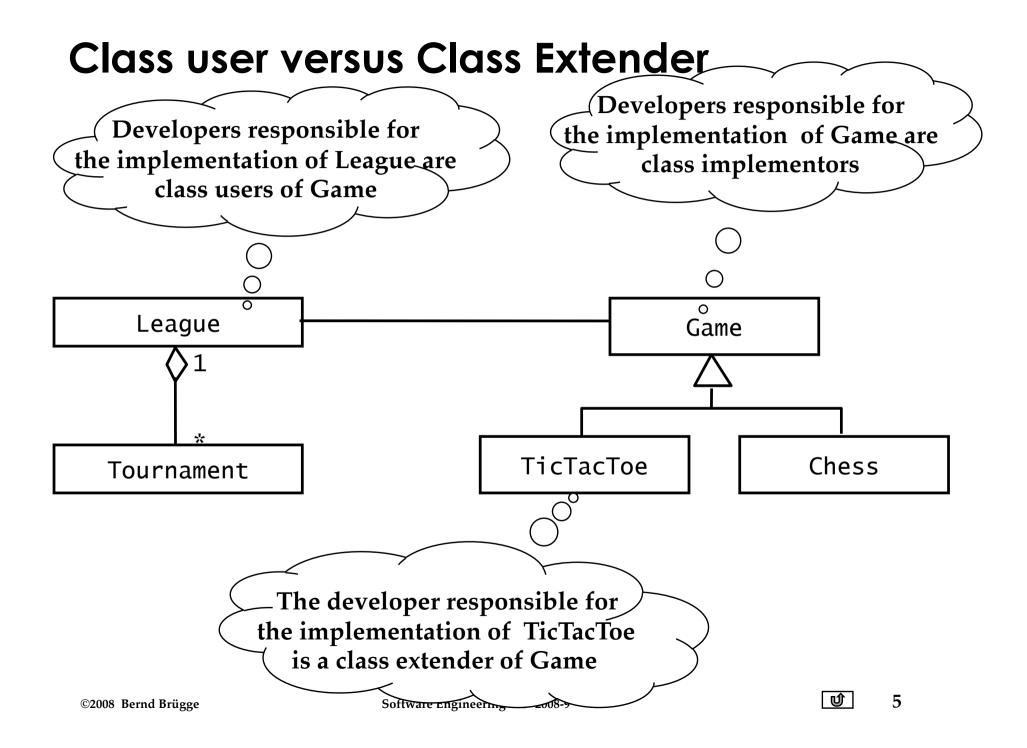


Û

Developers play different Roles during Object Design







Object Design consists of 4 Activities

- \checkmark 1. Reuse: Identification of existing solutions
 - Use of inheritance
 - Off-the-shelf components and additional solution objects
 - Design patterns
- ➤ 2. Interface specification
 - Describes precisely each class interface
- 3. Object model restructuring
 - Transforms the object design model to improve its understandability and extensibility
- 4. Object model optimization
 - Transforms the object design model to address performance criteria such as response time or memory utilization.

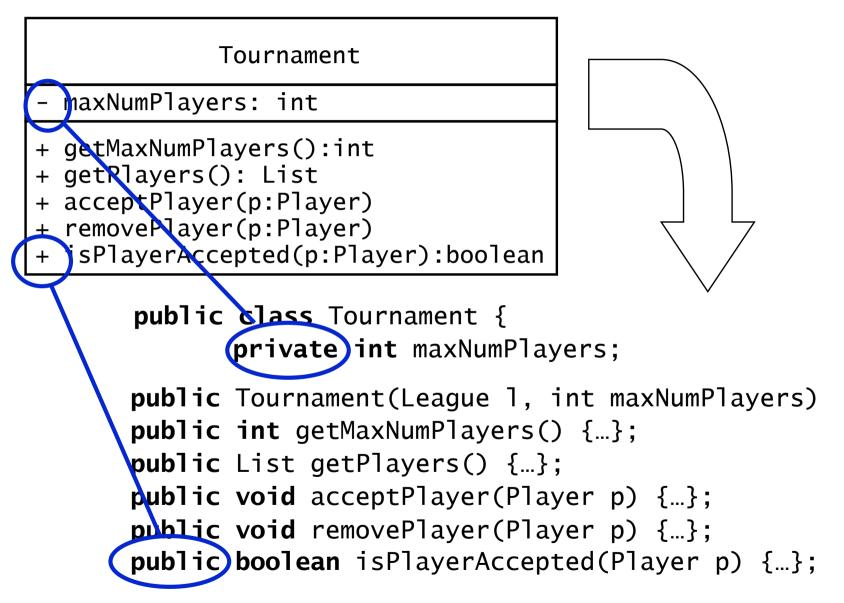


Interface Specification Activities

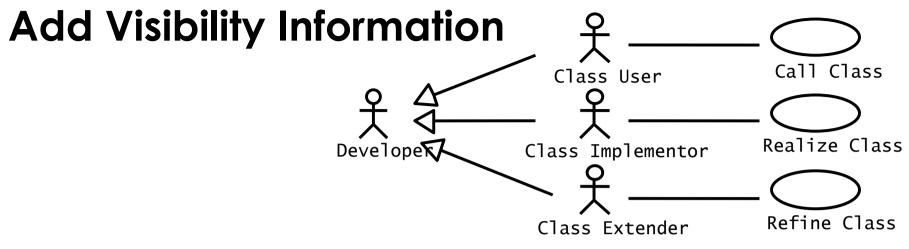
- Interface Specification during Object Design consists of 3 Activities:
 - Add visibility information
 - Add type signature information
 - Add contracts.



Implementation of UML Visibility in Java







+ Public => Class user

- Public attributes/operation can be accessed by any class.
- Private => Class implementor
 - Private attributes and operations can be accessed only by the class in which they are defined.
 - They cannot be accessed by subclasses or other classes.
- # Protected => Class extender
 - Protected attributes/operations can be accessed by the class in which they are defined and by any descendent of the class.



Information Hiding Heuristics

- Carefully define the public interface for classes as well as subsystems
 - For subsystems use a façade if possible
- Always apply the "Need to know" principle
 - Only if somebody needs to access the information, make it publicly possible,
 - But only through well defined channels, so you always know the access
- The fewer details class users need to know
 - the less likely they will be affected by any changes
 - the easier the class can be changed
- Trade-off: Information hiding vs efficiency
 - Accessing a private attribute might be too slow.

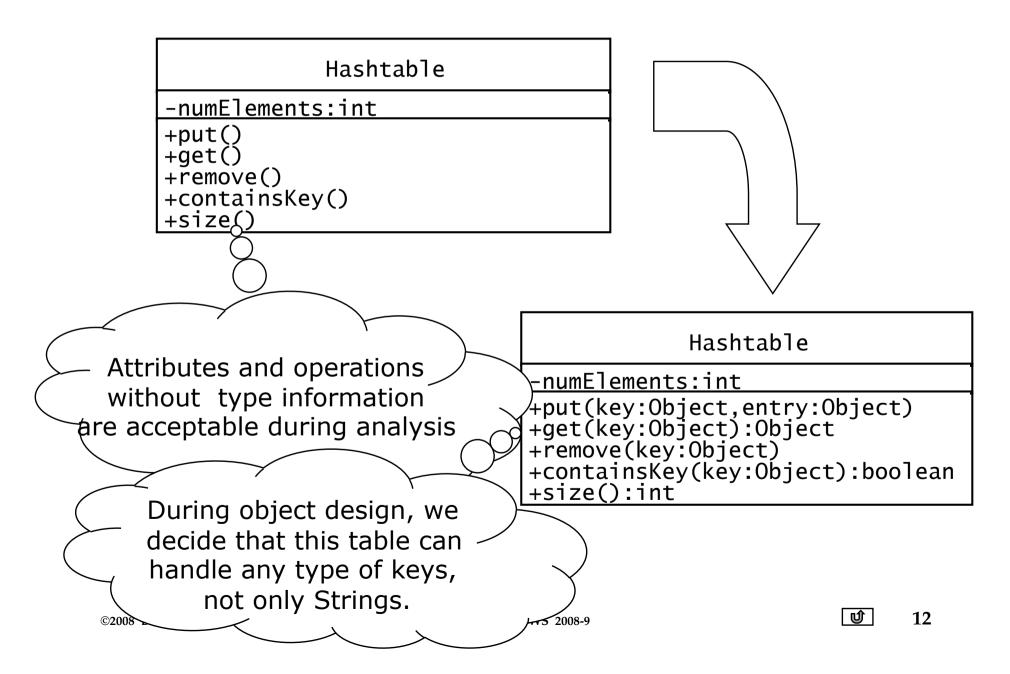


Information Hiding Design Principles

- Only the operations of a class are allowed to manipulate its attributes
 - Access attributes only via operations
- Hide external objects at subsystem boundary
 - Define abstract class interfaces which mediate between the system and the external world as well as between subsystems
- Do not apply an operation to the result of another operation.
 - Write a new operation that combines the two operations.



Add Type Signature Information



Add Contracts

- Example of constraints (taken from Arena, see Bruegge&Dutoit, Chapter 9):
 - An already registered player cannot be registered again
 - The number of players in a tournament should not be more than maxNumPlayers
 - One can only remove players that have been registered
- These constraints cannot be modeled in UML
- We model them with contracts in OCL.



Contract

- Contract: A lawful agreement between two parties in which both parties accept obligations and on which both parties can found their rights
 - The remedy for breach of contract is usually an award of money to the injured party
- Object-oriented Contract: Describes the services that are provided by an object if certain conditions are fulfilled
 - Services = "Obligations"
 - Conditions = "Rights"
 - The remedy for breach of OO-contracts is the generation of an exception.



Object-Oriented Contract

- An object-oriented contract describes the services that are provided by an object. For each service, it specifically describes two things:
 - The conditions under which the service will be provided
 - A specification of the result of the service that is provided
- Examples.
 - A letter posted before 18:00 will be delivered on the next working day to any address in Germany.
 - For the price of 4 Euros a letter with a maximum weight of 80 grams will be delivered anywhere in Germany within 4 hours of pickup.



Modeling OO-Contracts

- Natural Language:
 - Advantage: Contract partners already know the language
 - Disadvantage: When using natural language, one often makes implicit assumptions about the rights and obligations of the contract partners
- Mathematical Notation:
 - Advantage: Contract can be precisely and uniquely specified
 - Disadvantage: Normal customers are not mathematicians
- Models and contracts:
 - A language for the formulation of constraints with the formal strength of the mathematical notation and the easiness of natural language:

⇒ UML + OCL (Object Constraint Language)

- Uses the abstractions of the UML model
- OCL is based on predicate calculus.



Contracts and Formal Specification

- Contracts enable the caller and the provider to share the same assumptions about the class
- A contract is an exact specification of the interface of an object
- A contract includes three types of constraints:
 - Invariant:
 - A predicate that is always true for all instances of a class
 - Precondition ("rights"):
 - Must be true before an operation is invoked
 - Postcondition ("obligation"):
 - Must be true after an operation is invoked.



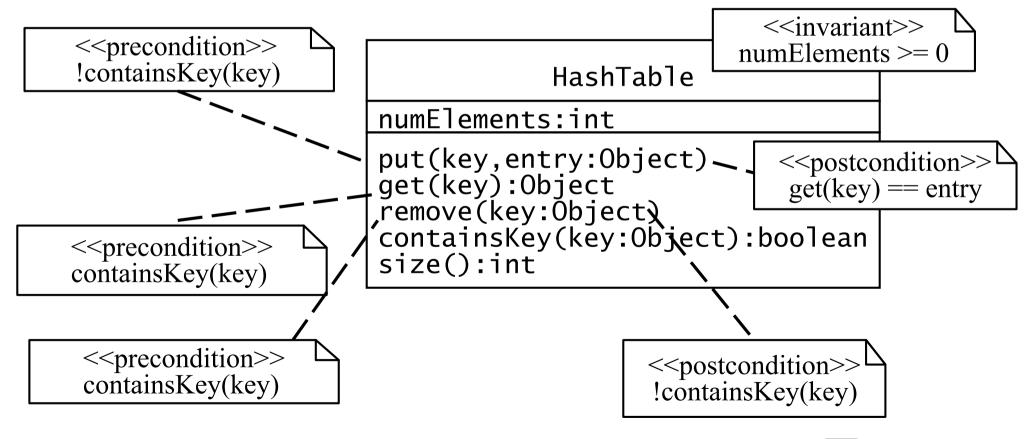
Formal Specification

 Definition: A contract is called a formal specification, if the invariants, rights and obligations in the contract are unambigious.



Expressing Constraints in UML Models

 A constraint can also be depicted as a note attached to the constrained UML element by a dependency relationship.





Why not use Contracts already in Requirements Analysis?

- Many constraints represent domain level information
- So, why not use them in requirements analysis?
 - Constraints increase the precision of requirements
 - Constraints can yield more questions for the end user
 - Constraints can clarify the relationships among several objects
- Constraints are sometimes used during requirements analysis, however there are trade offs



Requirements vs. Object Design Trade-offs

- Communication among stakeholders
 - Can the client understand formal constraints?
- Level of detail vs. rate of requirements change
 - Is it worth precisely specifying a concept that will change several times?
- Level of detail vs. elicitation effort
 - Is it worth the time interviewing the end user
 - Will these constraints be discovered during object design anyway?
- Testing constraints
 - If tests are generated early, do theyrequire this level of precision?



Outline of the Lecture

- ✓ Object Design Activities
- ✓ Visibilities
- ✓ Information Hiding
- ✓ OO-Contracts
- > OCL: A language for expressing OO-Contracts

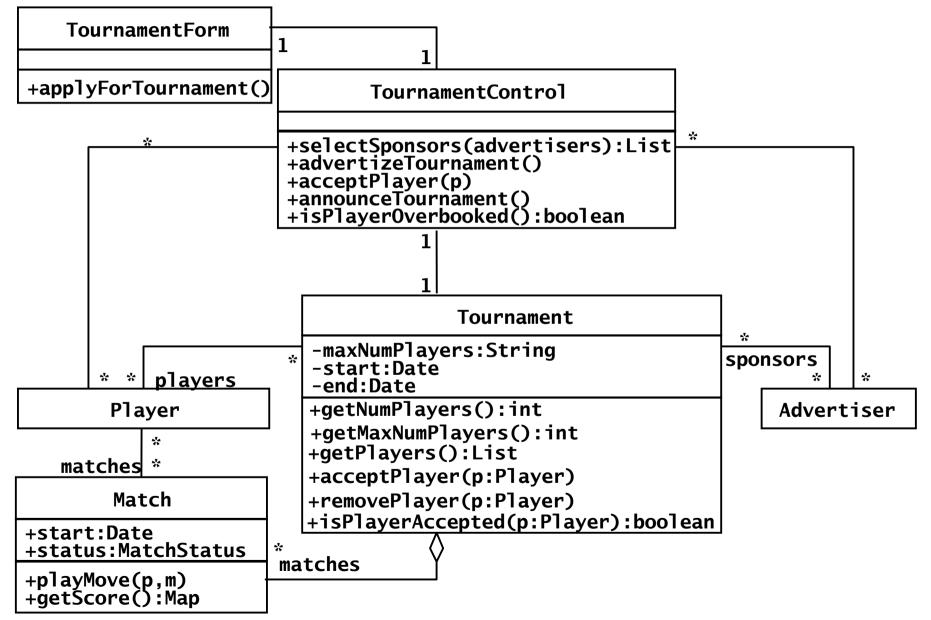


OCL: A language for expressing OO-Contracts

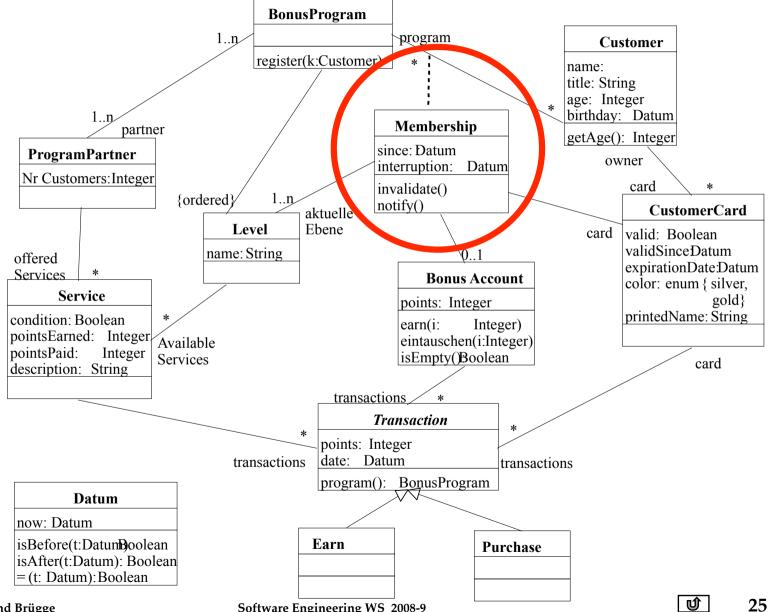
- Basic Concepts
- Simple predicates
- Preconditions
- Postconditions
- Contracts
- Sets, Bags, and Sequences



UML Models used in this Lecture: ARENA (Chapter 9, Bruegge & Dutoit, 2003)



[Warmer], pp. 12 **Bonus Program (Warmer and Kleppe, 2003)**



Software Engineering WS 2008-9

OCL: Object Constraint Language

- Formal language for expressing constraints over a set of objects and their attributes
- Part of the UML standard
- Used to write constraints that cannot otherwise be expressed in a diagram
- Declarative
 - No side effects
 - No control flow
- Based on Sets and Multi Sets



OCL Expressions and OCL Data Types

- Constraints are written as OCL expressions
- Operands in OCL expressions are objects and properties (attributed and operations).
- Each OCL object has an OCL type, which defines the operations that can be called on this object
- OCL Types:
 - Predefined Types:
 - Base types: Integer, Real, String and Boolean
 - Collection types: Collection, Set, Bag and Sequence
 - User-defined OCL Types:
 - All Classes in the system model, that is all classes in the UML diagrams are automatically OCL types.



OCL Basic Concepts

- OCL expressions
 - Return **True** or **False**
 - Are evaluated in a specified context, either in the context of a class or in the context of an operation
 - All constraints apply to all instances.



OCL Type Boolean

 The truth values are written in OCL as true and false. All the standard operators known from boolean algebra are defined in OCL:

Boolean Operator		OCL Operator
Not:	-	not
And:	٨	and
Or:	v	or
Implication:	⇒	implies
Equality:	=	equals
Unequality:	≠	xor



OCL Expression of Type Boolean

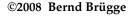
• Example:

- Problem statement: "Customers can earn points on a service only, if they have not obtained this service by purchasing it with points"
- Alternative formulation: "A customer cannot earn points with services, if these services have been paid with points"

• OCL Expression:

context Service inv:

(pointsEarned > 0) implies (pointsPaid = 0)





An OCL Invariant

English (Problem Statement):

"The maximum number of players in any tournament should be a positive number."

OCL:

context Tournament inv:

```
self.getMaxNumPlayers() > 0
```

Notes:

- "self" denotes all instances of "Tournament"
- OCL uses the same dot notation as Java.

Tournament

-maxNumPlayers:String
+start:Date
+end:Date

+acceptPlayer(p)

+removePlayer(p)

+getMaxNumPlayers()

Pre and Post Conditions

- The context of a pre/post condition is the UML operation of a class (called the context operation)
- Generic Form of a Pre- and Post condition:

context Complete signature of the context operation

pre: OCL Expression

post: OCL Expression

- pre and post are OCL keywords
- The signature is taken from the class operation in object design model
- Formal parameters in the signature can be used in the formulation of the OCL expressions.



Example of a Precondition in OCL

Tournament

-maxNumPlayers:String
-start:Date
-end:Date

+getNumPlayers():int
+getMaxNumPlayers():int
+getPlayers():List
+acceptPlayer(p:Player)
+removePlayer(p:Player)

+isPlayerAccepted(p:Player):boolean

English:

"The acceptPlayer(p) operation can only be invoked if player p has not yet been accepted in the tournament."

OCL:

```
context Tournament::acceptPlayer(p)
```

```
pre: not isPlayerAccepted(p)
```

Note:

• The context of a precondition is always an operation.



Post Conditions can describe Temporal Aspects

 We use two OCL keywords to model temporal aspects in post conditions

id@pre

Represents the value of an attribute id before the execution of the operation

Example: customer@pre denotes the set of all customers before the execution of the operation

result

The result of the operation immediately after the execution.



Example of a OCL Postcondition

Tournament

- -maxNumPlayers:String
 -start:Date
- -end:Date

+getNumPlayers():int
+getMaxNumPlayers():int
+getPlayers():List
+acceptPlayer(p:Player)
+removePlayer(p:Player)
+isPlayerAccepted(p:Player):boolean

English:

"The number of accepted players in a tournament increases by one after the completion of acceptPlayer()"

OCL:

```
context Tournament::acceptPlayer(p)
```

```
post: self.getNumPlayers() =
    self@pre.getNumPlayers() + 1
```

Notes:

- self@pre denotes the state of the tournament before the invocation of the operation.
- self denotes the state of the tournament after the completion of the operation.

Contract4J: Design by Contract ® for Java

- Contract4J is a tool that supports Design by Contract
- Contract4J uses Java 5 annotations to define OCL expressions
- Annotations have several advantages over JavaDocstyle tags
 - the JVM can be made aware of the annotations at runtime
 - In this case the OCL expressions can be evaluated at runtime and handle failures
 - They can be included in the generated JavaDocs.
- Contract4J Tutorial-Example:
 - http://www.contract4j.org/contract4j/example

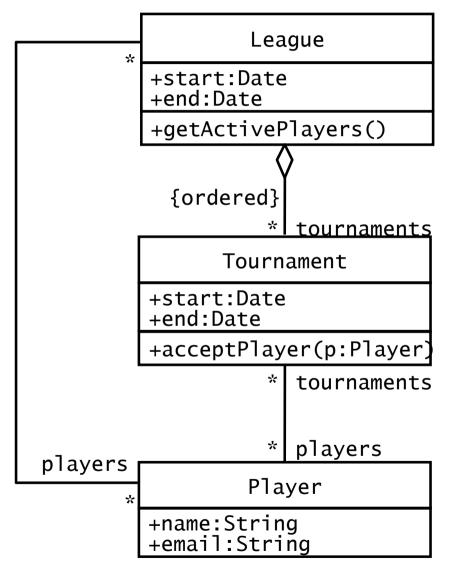


Constraints can involve more than one class

How do we specify constraints on on a group of classes?

- 1. Start from a specific class in the UML class diagram (i.e. select the context)
- 2. Follow a direct association from that class (context) to to another class (target class)
- 3. If the association end has a name, use it in the OCL expression, otherwise use the lower-case name of the target class
- 4. Refer to its attributes and operations or follow an association from that class to another class.

ARENA: League, Tournament and Player

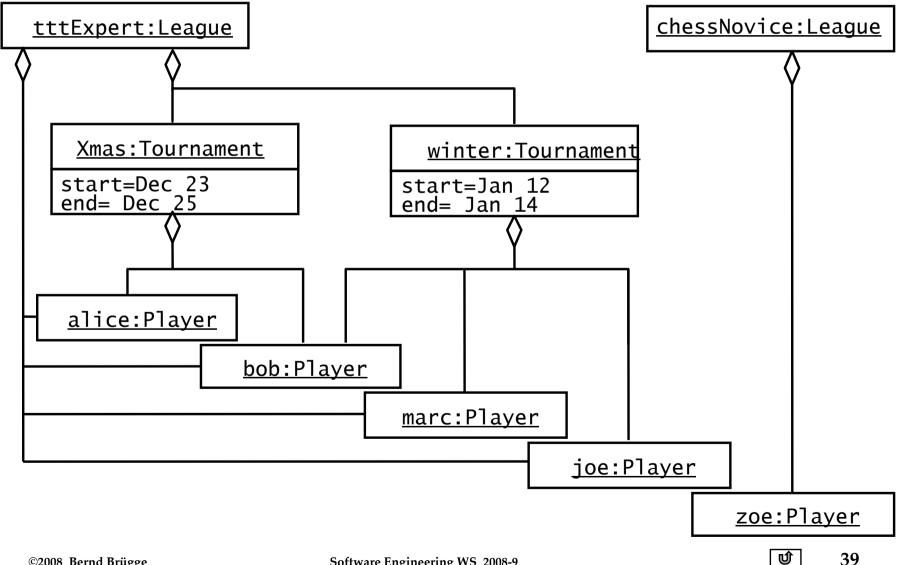


Constraints:

- 1. A Tournament's planned duration must be under one week.
- 2. Players can be accepted in a Tournament only if they are already registered with the corresponding League.
- 3. The number of active Players in a League are those that have taken part in at least one Tournament of the League.

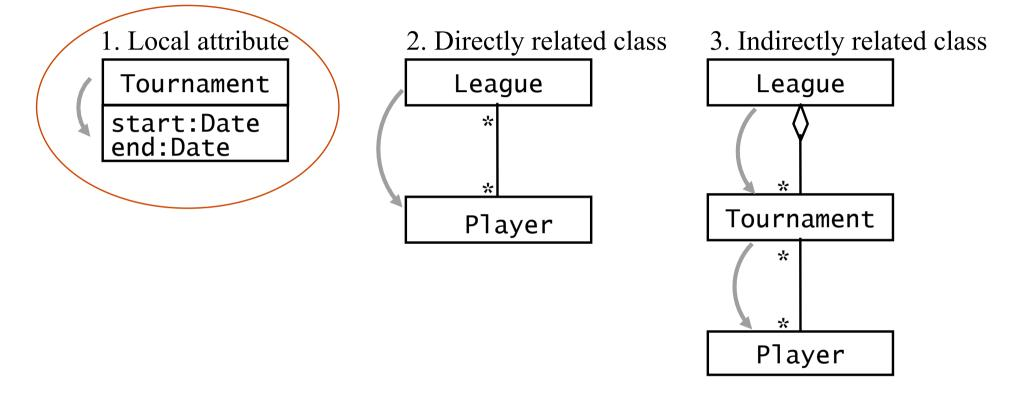


Instance Diagram: 2 Leagues, 5 Players, 2 Tournaments





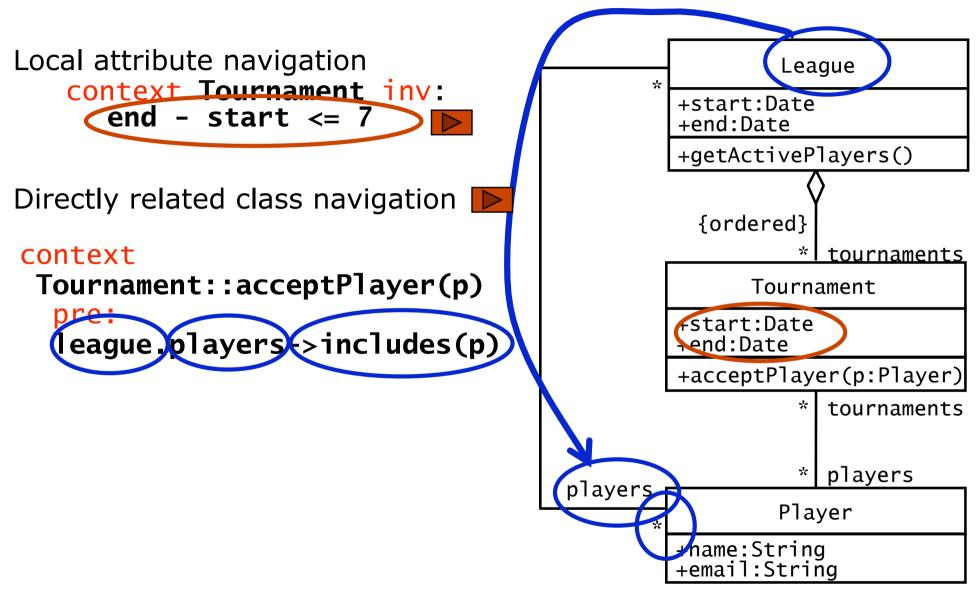
3 Types of Navigation through a Class Diagram



Any constraint for an arbitrary UML class diagram can be specified using only a combination of these 3 navigation types!

v 40

Specifying the Model Constraints in OCL





OCL Sets, Bags and Sequences

 Sets, Bags and Sequences are predefined in OCL and subtypes of Collection. OCL offers a large number of predefined operations on collections. They are all of the form:

collection->operation(arguments)

The OCL-Type Collection is the generic superclass of a collection of objects of Type T



OCL-Collection

- Subclasses of Collection are
 - Set: Set in the mathematical sense. Every element can appear only once
 - Bag: A collection, in which elements can appear more than once (also called multiset)
 - Sequence: A multiset, in which the elements are ordered
- Example for Collections:
 - Set(Integer): a set of integer numbers
 - Bag(Person): a multiset of persons
 - Sequence(Customer): a sequence of customers



Evaluating OCL Expressions

The value of an OCL expression is an object or a collection of objects

- Multiplicity of the association-end is 1
 - The value of the OCL expression is a single object
- Multiplicity is 0..1
 - The result is an empty set if there is no object, otherwise a single object
- Multiplicity of the association-end is *
 - The result is a collection of objects
 - By default, the navigation result is a Set
 - When the association is {ordered}, the navigation results in a Sequence
 - Navigation through multiple "1-Many" associations results in a Bag.

OCL-Operations for Collections (1)

size: Integer

Number of elements in the collection

Includes (o:OclAny): Boolean
True, if the element o is in the collection

count(o:OclAny): Integer

Counts how many times an element is contained in the collection

isEmpty: Boolean True, if the collection is empty

notEmpty: Boolean

True, if the collection is not empty

The OCL-Type **OclAny** is the most general OCL-Type



OCL-Operations for OCL-Collections(2)

OCT operations for the generation of new collections:

union(c1:Collection)
Union with collection c1

intersection(c2:Collection)

Intersection with Collection c2 (contains only elements, which appear in the collection as well as in collection c2 auftreten)

including(o:OclAny)

Collection containing all elements of the Collection and element o

select(expr:OclExpression)

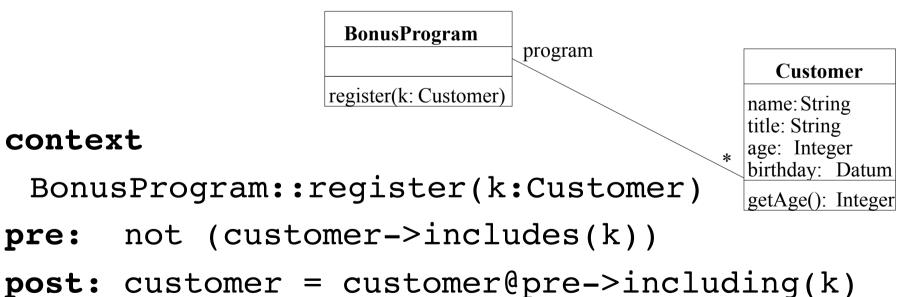
Subset of all elements of the collection, for which the OCLexpression **expr** is true



Modeling with "includes" and "including"

Problem statement: "*A new customer who is registering for the bonus program, is not allowed to be a member of this program. After the registration, the customer is a member of the bonus program."*

This constraint can be formulated as a pre and post condition for the context operation **register()** in the class **BonusProgram**



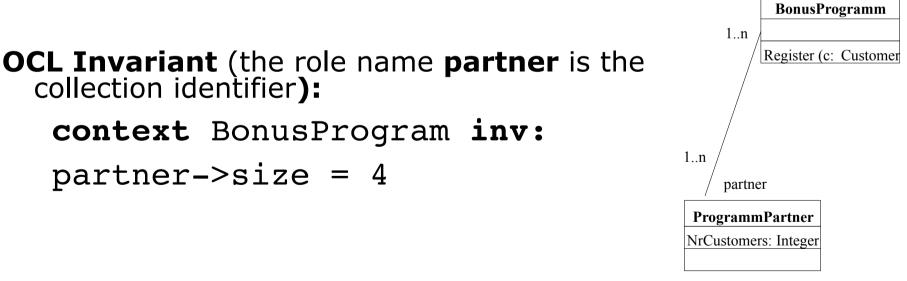
How do we get OCL Collections?

- 1. A collection can be generated by explicitly enumerating the elements
- 2. A collection can be generated by navigating along one or more 1 to many associations
 - Navigation along a single 1 to many association yields a Set
 - Navigation along a couple of 1 to many associations yields a Bag (Multiset)
 - Navigation along a single 1 to many association labeled with the constraint {ordered} yields a Sequence
- 3. By calling an OCL collection operation, which results in another OCL collection.



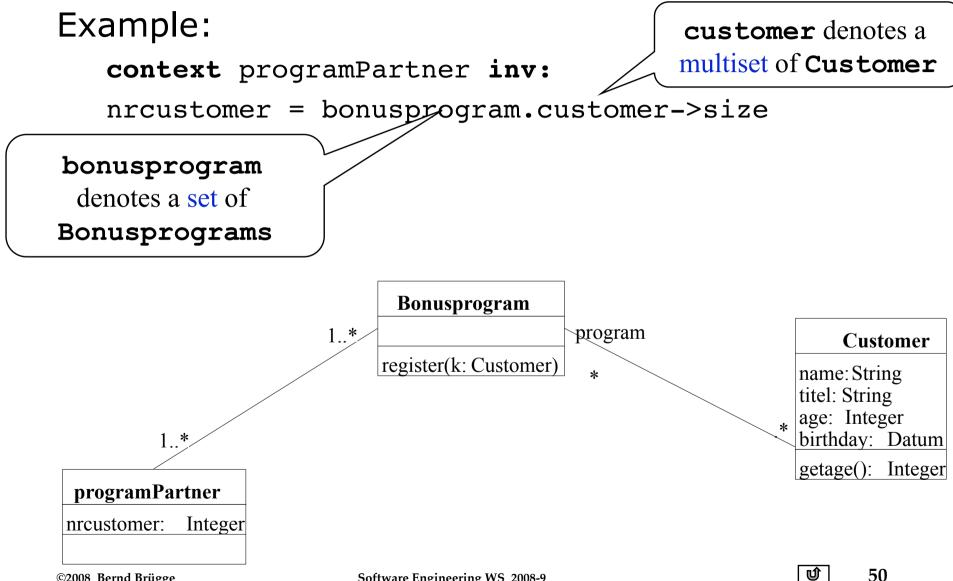
Calling an OCL Operation: "Arrow-Notation"

- The call of an collection operation consists of the concatenation of
 - the collection identifier (e.g. partner)
 - the arrow "->"
 - the name of the operation (e.g. size)
- **Example:** *"A bonus program must always have exactly 4 program partners*"





Navigation through several 1 to Many **Associations**



Conversion between OCL-Collections

• OCL offers operations to convert OCL-Collections:

asSet Transforms a multiset into a set

asBag transforms a set into a multiset

asSequence transforms a set or multiset into a sequence.



Example of a Conversion

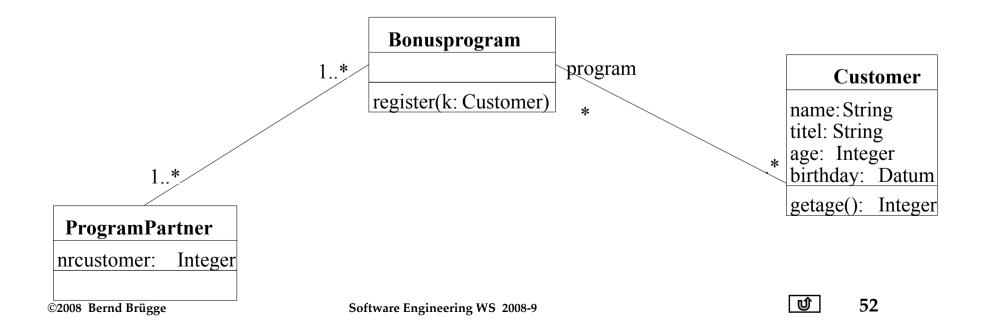
context ProgramPartner inv:

```
nrcustomer = bonusprogram.customer->size
```

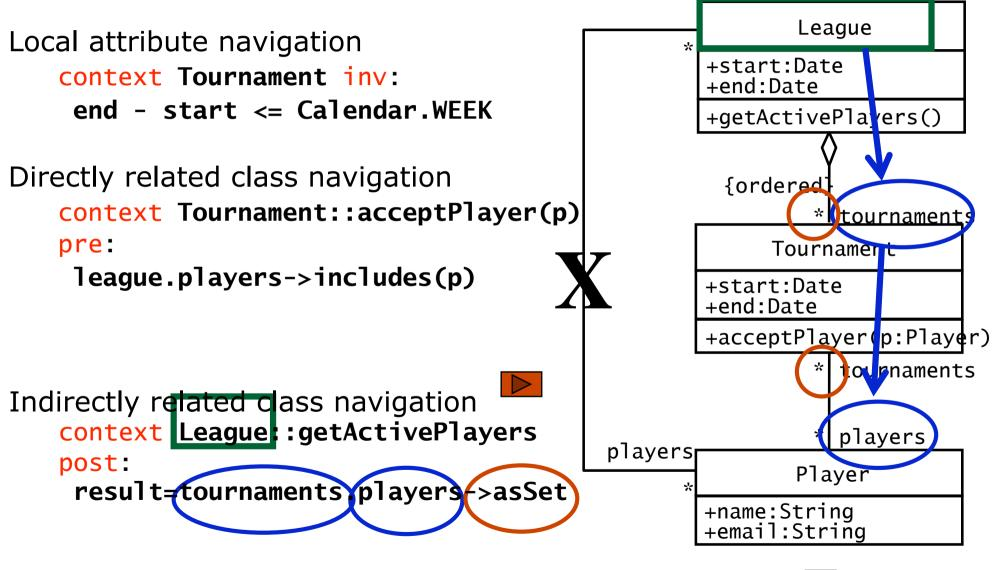
This expression may contain **Customer** multiple times, we can get the number of unique instances of **Customer** as follows:

context ProgramPartner inv:

nrcustomer = bonusprogram.customer->asSet->size



Turning Bags into Sets





Where place OCL Models

- OCL model: The set of all OCL expressions connected with a UML model
- 2 possibilities to connect a OCL model with its UML model

1. All OCL expressions are notes in the UML model

- *Advantage*: Everything in one model
- *Disadvantage*: The UML model becomes unreadable

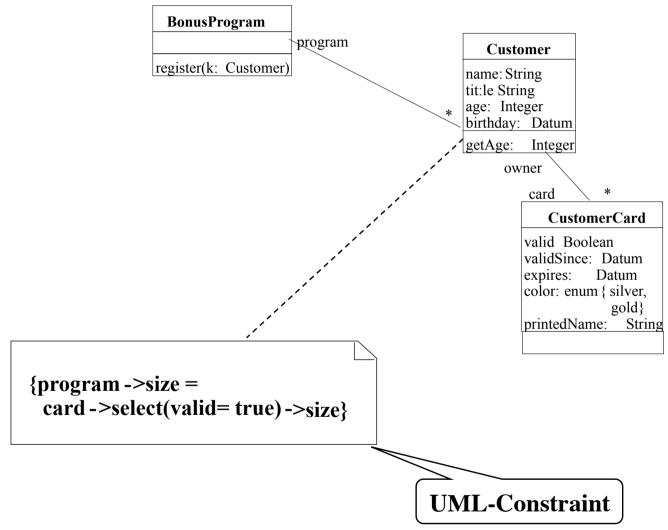
2. All OCL expressions are stored in a separate text file

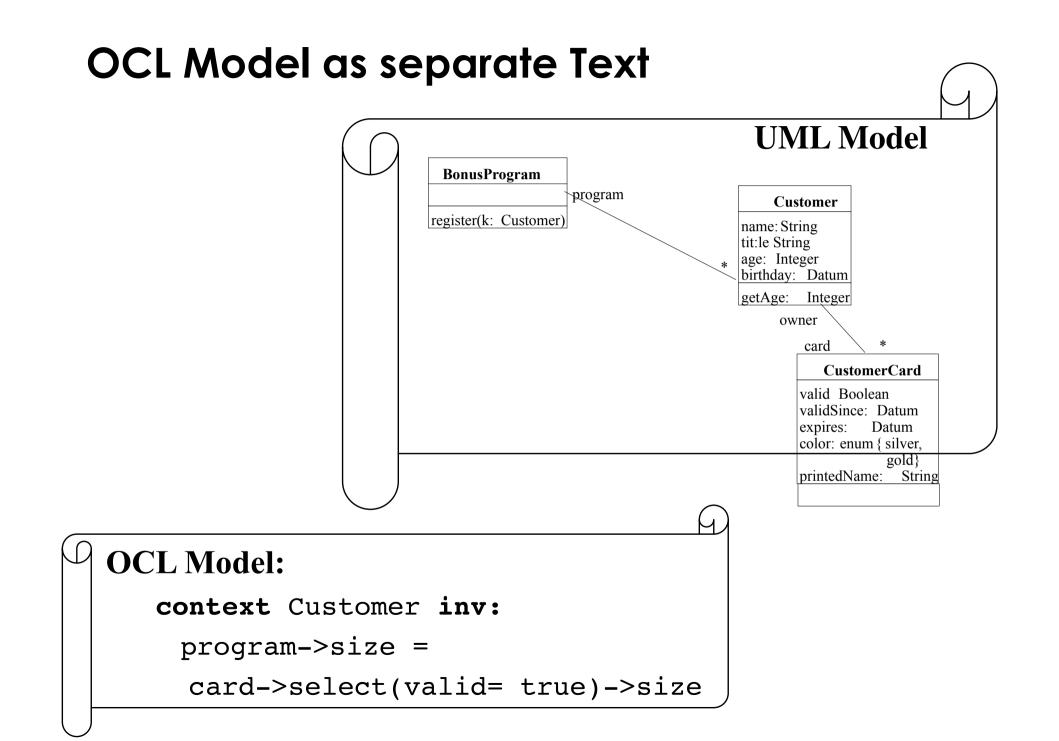
- *Advantage*: The UML model stays readable
- Disadvantage: UML model and OCL model are stored in two different files
 - Can lead to consistency problems (Name changes in the UML model must explicitly be changed in the OCL model and vice versa).



OCL Model as part of the UML-Model

UML Model





Additional Readings

- J.B. Warmer, A.G. Kleppe: The Object Constraint Language: Getting your Models ready for MDA, Addison-Wesley, 2nd edition, 2003
- **B. Meyer**, Object-Oriented Software Construction, 2nd edition, Prentice Hall, 1997.
- **B. Meyer,** Design by Contract: The Lesson of Ariane, Computer, IEEE, Vol. 30, No. 2, pp. 129-130, January 1997.
 - The explosion of Ariane was due to an error in a piece of the software that was *not needed during the crash*.
 - http://archive.eiffel.com/doc/manuals/technology/contract/ ariane/page.html
- **C. A. R. Hoare**, An axiomatic basis for computer programming CACM, 12(10), pp 576-585, October 1969.
 - Refresher for Hoare logic: <u>http://en.wikipedia.org/wiki/Hoare_logic</u>
- Contract4J: Design by Contract
 R for Java
 - http://www.contract4j.org/contract4j

Summary

- Constraints are predicates (often boolean expressions) on UML model elements
- Contracts are constraints on a class that enable class users, implementors and extenders to share the same assumption about the class ("Design by contract")
- OCL is the example of a formal language that allows us to express constraints on UML models
- Complicated constraints involving more than one class, attribute or operation can be expressed with 3 basic navigation types.

